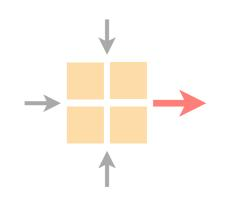
Communication Networks

Spring 2018





Laurent Vanbever

nsg.ee.ethz.ch

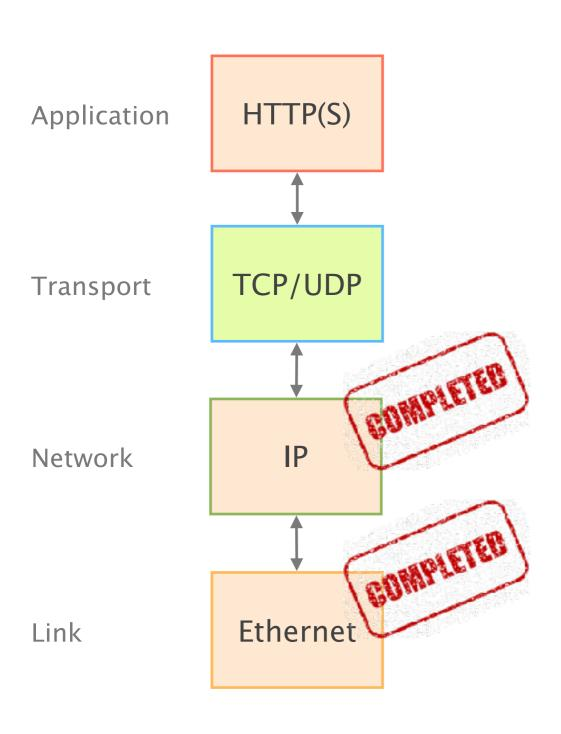
ETH Zürich (D-ITET)

April 30 2018

Materials inspired from Scott Shenker & Jennifer Rexford

Last week on Communication Networks

We started to look at the transport layer



What Problems Should Be Solved Here?

Data delivering, to the correct application

- IP just points towards next protocol
- Transport needs to demultiplex incoming data (ports)

Files or bytestreams abstractions for the applications

- Network deals with packets
- Transport layer needs to translate between them

Reliable transfer (if needed)

Not overloading the receiver

Not overloading the network

What Is Needed to Address These?

Demultiplexing: identifier for application process

Going from host-to-host (IP) to process-to-process

Translating between bytestreams and packets:

Do segmentation and reassembly

Reliability: ACKs and all that stuff

Corruption: Checksum

Not overloading receiver: "Flow Control"

Limit data in receiver's buffer

Not overloading network: "Congestion Control"

UDP: User Datagram Protocol

Lightweight communication between processes

- Avoid overhead and delays of ordered, reliable delivery
- Send messages to and receive them from a socket

UDP described in RFC 768 – (1980!)

- IP plus port numbers to support (de)multiplexing
- Optional error checking on the packet contents
 - (checksum field = 0 means "don't verify checksum")

SRC port	DST port
checksum	length
DATA	

Transmission Control Protocol (TCP)

Reliable, in-order delivery

- Ensures byte stream (eventually) arrives intact
 - In the presence of corruption and loss

Connection oriented

Explicit set-up and tear-down of TCP session

Full duplex stream-of-bytes service

Sends and receives a stream of bytes, not messages

Flow control

Ensures that sender doesn't overwhelm receiver

Congestion control

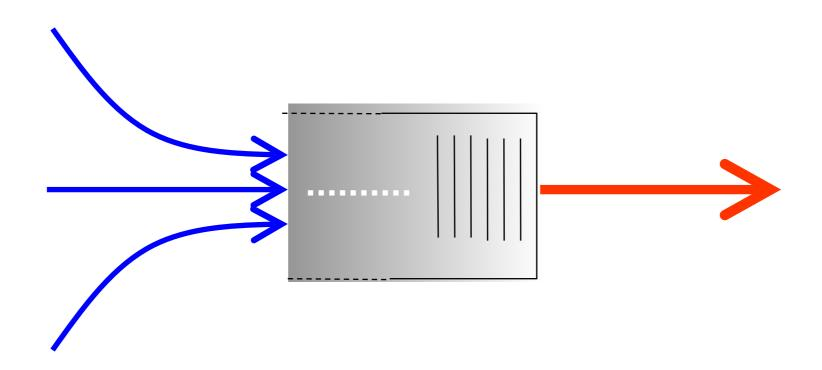
Dynamic adaptation to network path's capacity

This week on Communication Networks

TCP Congestion Control



Because of traffic burstiness and lack of BW reservation, congestion is inevitable



If many packets arrive within a short period of time the node cannot keep up anymore

Congestion is harmful

average packet arrival rate	a	[packet/sec]

transmission rate of outgoing link R [bit/sec]

fixed packets length L [bit

average bits arrival rate

La [bit/sec]

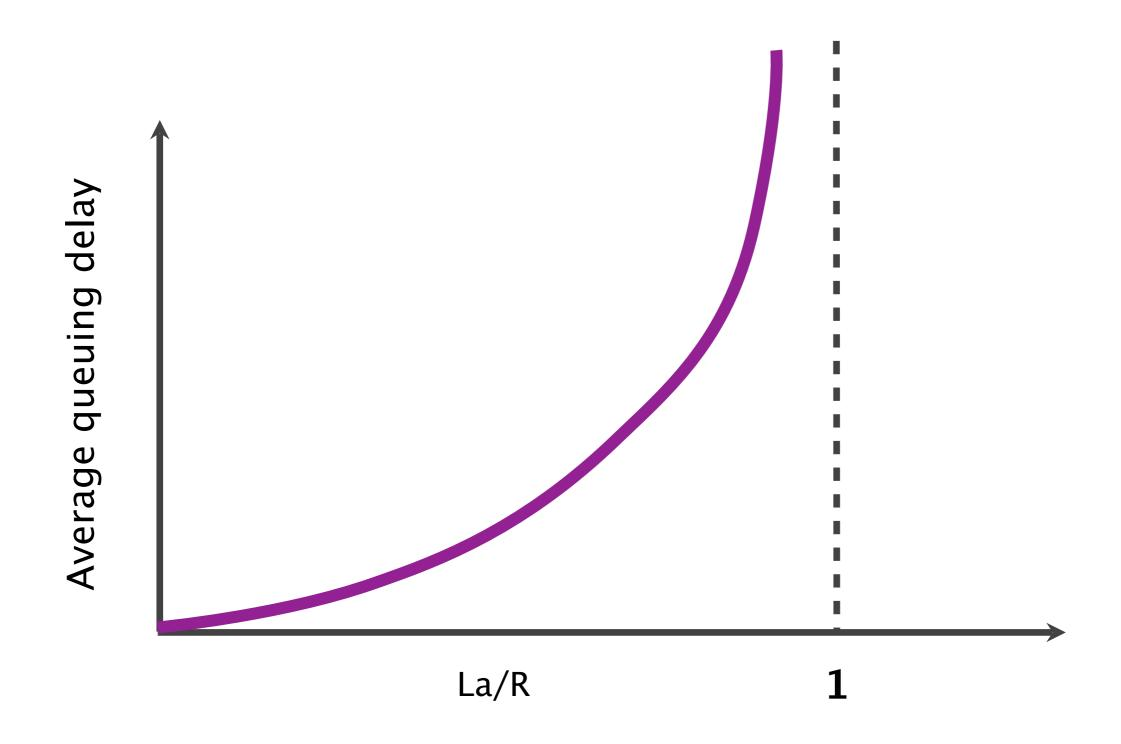
traffic intensity La/R

When the traffic intensity is >1, the queue will increase without bound, and so does the queuing delay

Golden rule

Design your queuing system, so that it operates far from that point

When the traffic intensity is <=1, queueing delay depends on the burst size



Congestion is not a new problem

The Internet almost died of congestion in 1986 throughput collapsed from 32 Kbps to... 40 bps

Van Jacobson saved us with Congestion Control his solution went right into BSD

Recent resurgence of research interest after brief lag new methods (ML), context (Data centers), requirements The Internet almost died of congestion in 1986 throughput collapsed from 32 Kbps to... 40 bps

original behavior

On connection, nodes send full window of packets

Upon timer expiration, retransmit packet immediately

meaning

sending rate only limited by flow control

net effect

window-sized burst of packets

Increase in network load results in a decrease of useful work done

Sudden load increased the round-trip time (RTT) faster than the hosts' measurements of it

As RTT exceeds the maximum retransmission interval, hosts begin to retransmit packets

Hosts are sending each packet several times, eventually some copies arrive at the destination.

This phenomenon is known as congestion collapse

Knee point after which

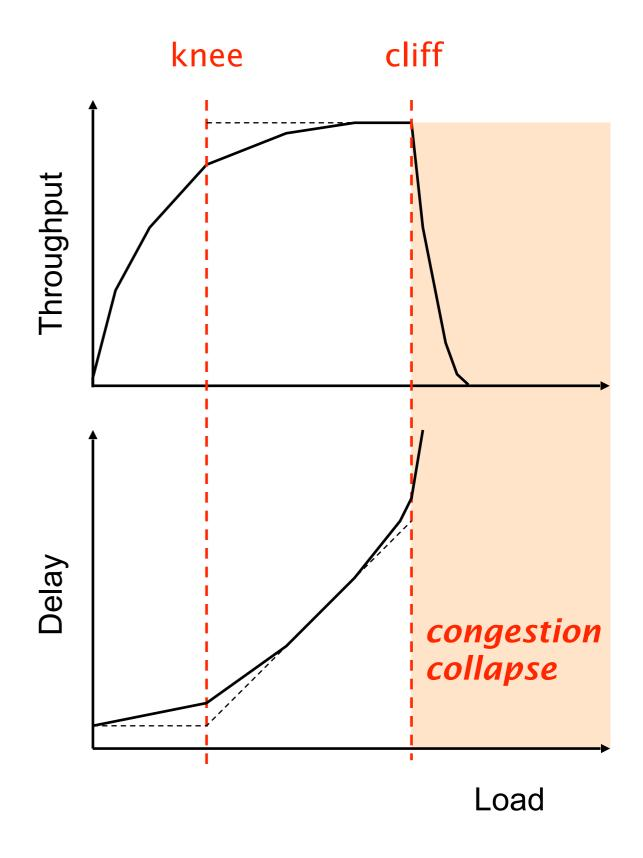
throughput increases slowly

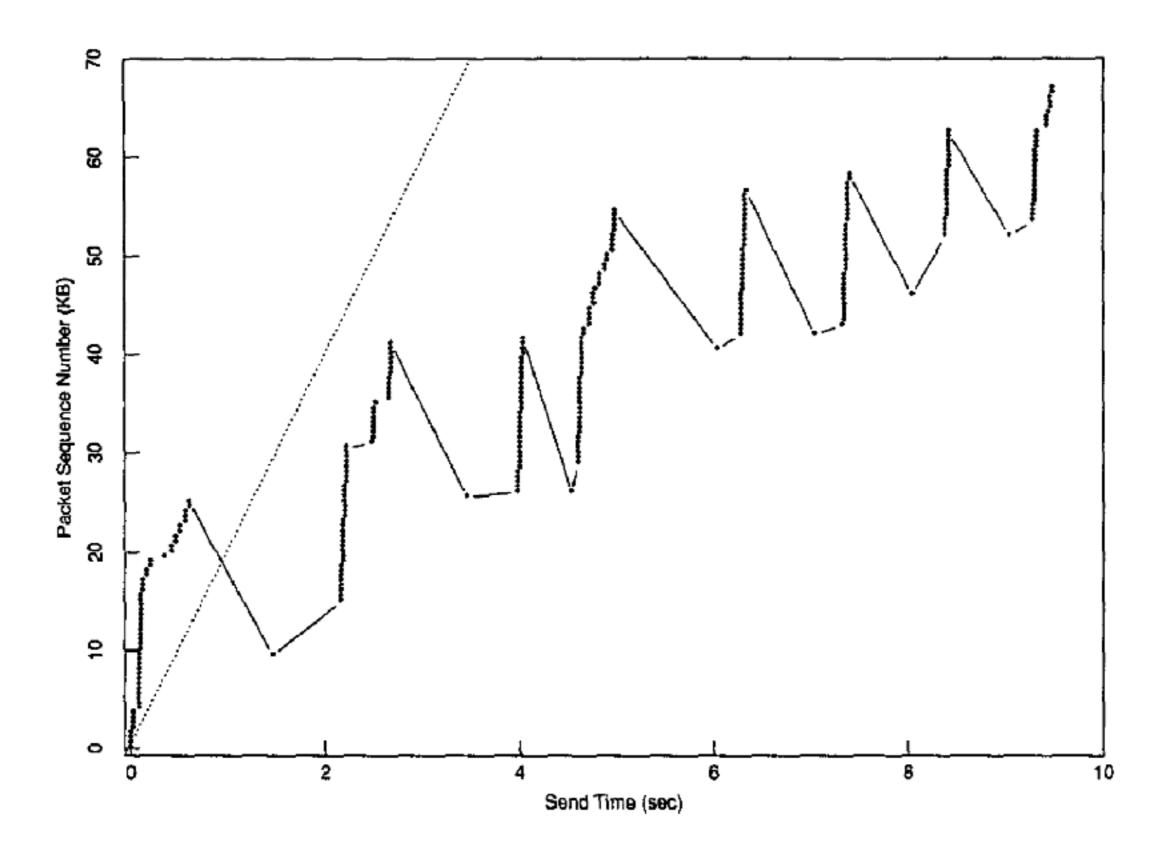
delay increases quickly

Cliff point after which

throughput decreases quickly

delay tends to infinity





Van Jacobson saved us with Congestion Control

his solution went right into BSD

Congestion control aims at solving three problems

#1	bandwidth estimation	How to adjust the bandwidth of a single flow to the bottleneck bandwidth?
		could be 1 Mbps or 1 Gbps
#2	bandwidth adaptation	How to adjust the bandwidth of a single flow to variation of the bottleneck bandwidth?
#3	fairness	How to share bandwidth "fairly" among flows, without overloading the network

Congestion control differs from flow control both are provided by TCP though

Flow control

prevents one fast sender from overloading a slow receiver

Congestion control

prevents a set of senders from overloading the network

TCP solves both using two distinct windows

Flow control

prevents one fast sender from overloading a slow receiver

solved using a receiving window

Congestion control

prevents a set of senders from overloading the network

solved using a "congestion" window

The sender adapts its sending rate based on these two windows

Receiving Window

RWND

How many bytes can be sent

without overflowing the receiver buffer?

based on the receiver input

Congestion Window

CWND

How many bytes can be sent

without overflowing the routers?

based on network conditions

Sender Window

minimum(CWND, RWND)

The 2 key mechanisms of Congestion Control

detecting congestion

reacting to congestion

The 2 key mechanisms of Congestion Control

detecting congestion

reacting to congestion

There are essentially three ways to detect congestion

Approach #1

Network could tell the source

but signal itself could be lost

Approach #2

Measure packet delay

but signal is noisy

delay often varies considerably

Approach #3

Measure packet loss

fail-safe signal that TCP already has to detect

Packet dropping is the best solution

delay- and signaling-based methods are hard & risky

Approach #3

Measure packet loss

fail-safe signal that TCP already has to detect

Detecting losses can be done using ACKs or timeouts, the two signal differ in their degree of severity

duplicated ACKs

mild congestion signal

packets are still making it

timeout

severe congestion signal

multiple consequent losses

The 2 key mechanisms of Congestion Control

detecting congestion

reacting to congestion

TCP approach is to gently increase when not congested and to rapidly decrease when congested

question

What increase/decrease function should we use?

it depends on the problem we are solving...

Remember that Congestion Control aims at solving three problems

#1	#1 bandwidth estimation	How to adjust the bandwidth of a single flow to the bottleneck bandwidth?	
		could be 1 Mbps or 1 Gbps	
#2	bandwidth adaptation	How to adjust the bandwidth of a single flow to variation of the bottleneck bandwidth?	
#3	fairness	How to share bandwidth "fairly" among flows, without overloading the network	

#1 bandwidth estimation

How to adjust the bandwidth of a single flow to the bottleneck bandwidth?

could be 1 Mbps or 1 Gbps...

The goal here is to quickly get a first-order estimate of the available bandwidth

Intuition

Start slow but rapidly increase

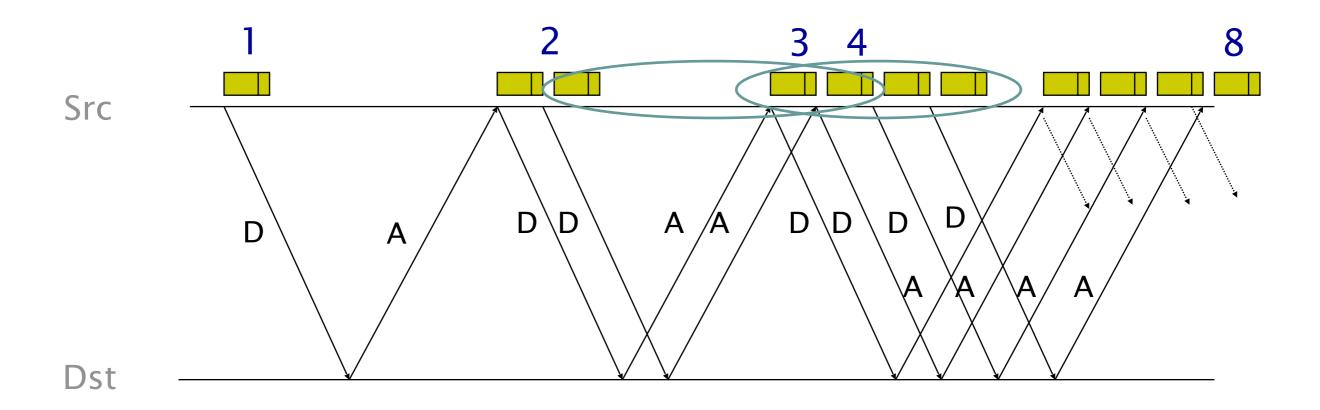
until a packet drop occurs

Increase policy

cwnd = 1 initially

cwnd += 1 upon receipt of an ACK

This increase phase, known as slow start, corresponds to an... exponential increase of CWND!



slow start is called like this only because of starting point

The problem with slow start is that it can result in a full window of packet losses

Example

Assume that CWND is just enough to "fill the pipe"
After one RTT, CWND has doubled
All the excess packets are now dropped

Solution

We need a more gentle adjustment algorithm once we have a rough estimate of the bandwidth

#2 bandwidth adaptation

How to adjust the bandwidth of a single flow to variation of the bottleneck bandwidth?

The goal here is to track the available bandwidth, and oscillate around its current value

Two possible variations

Multiplicative Increase or Decrease

Additive Increase or Decrease

$$cwnd = b + cwnd$$

... leading to four alternative design

increase

behavior

decrease

behavior

gentle

AIAD gentle

AIMD gentle aggressive

MIAD aggressive gentle

MIMD aggressive aggressive

To select one scheme, we need to consider the 3rd problem: fairness

increase decrease

ehavior behavior

AIAD gentle gentle

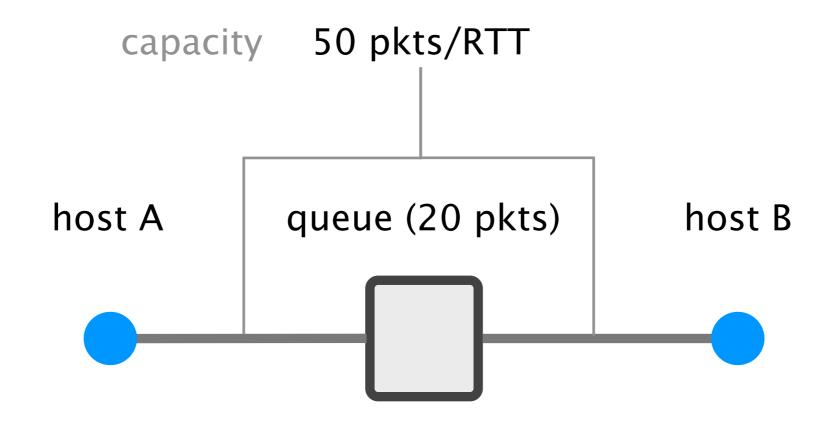
AIMD gentle aggressive

MIAD aggressive gentle

MIMD aggressive aggressive

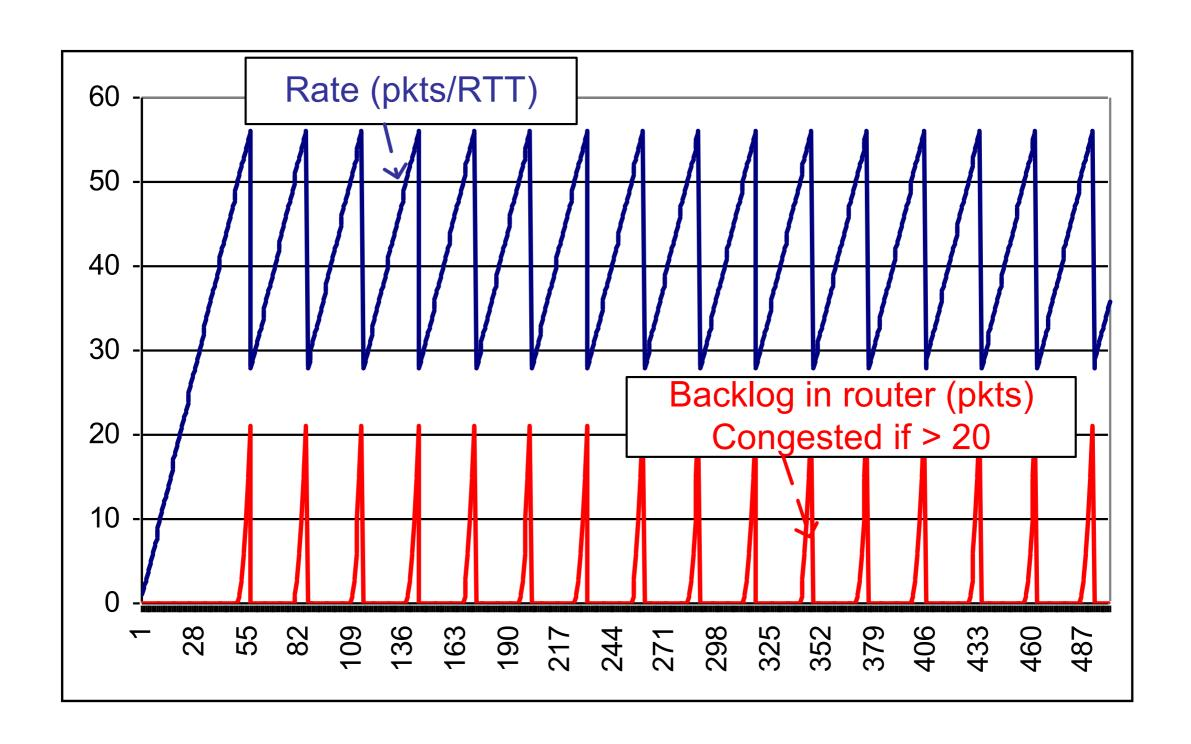
TCP notion of fairness: 2 identical flows should end up with the same bandwidth

Consider first a single flow between A and B and AIMD

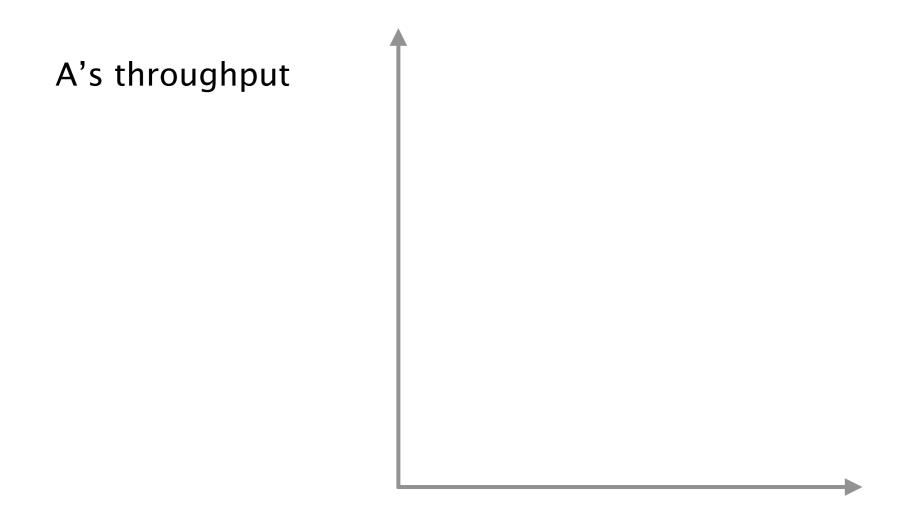


without congestion upon congestion

CWND increases by one packet every ACK CWND decreases by a factor 2

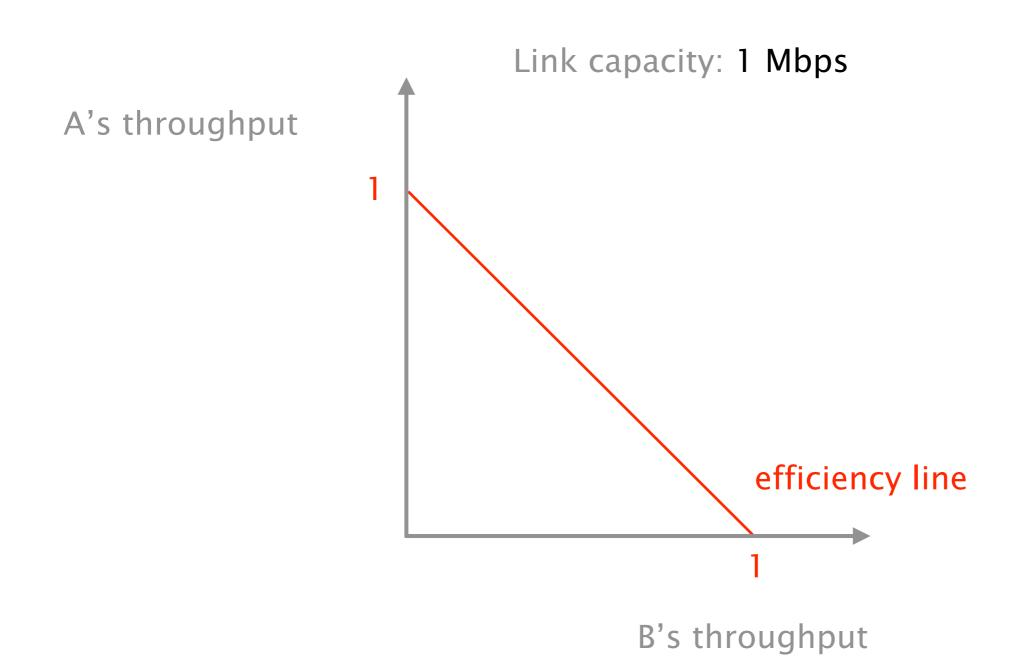


We can analyze the system behavior using a system trajectory plot

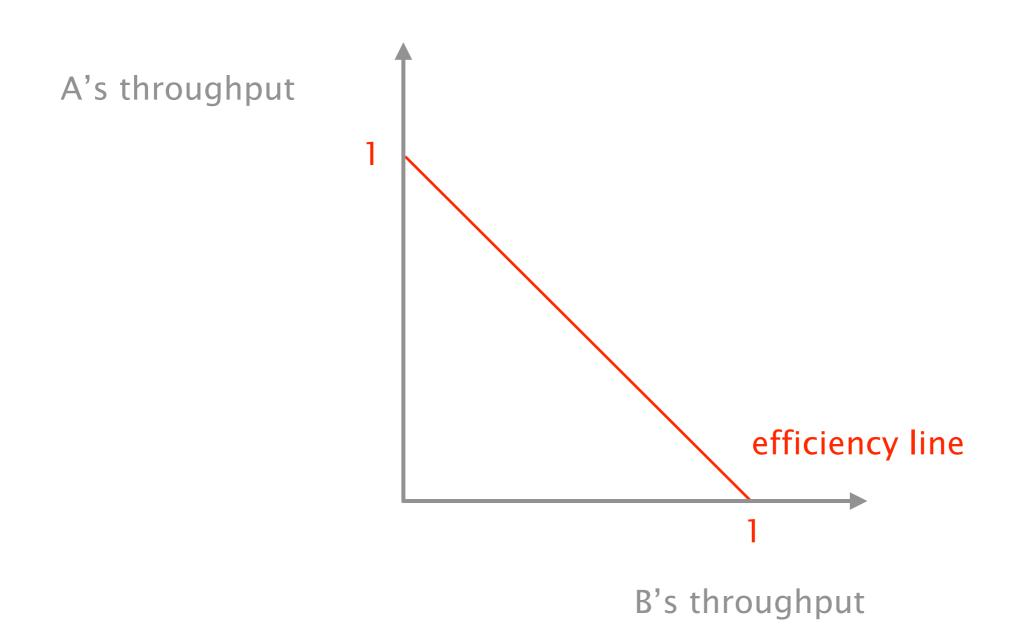


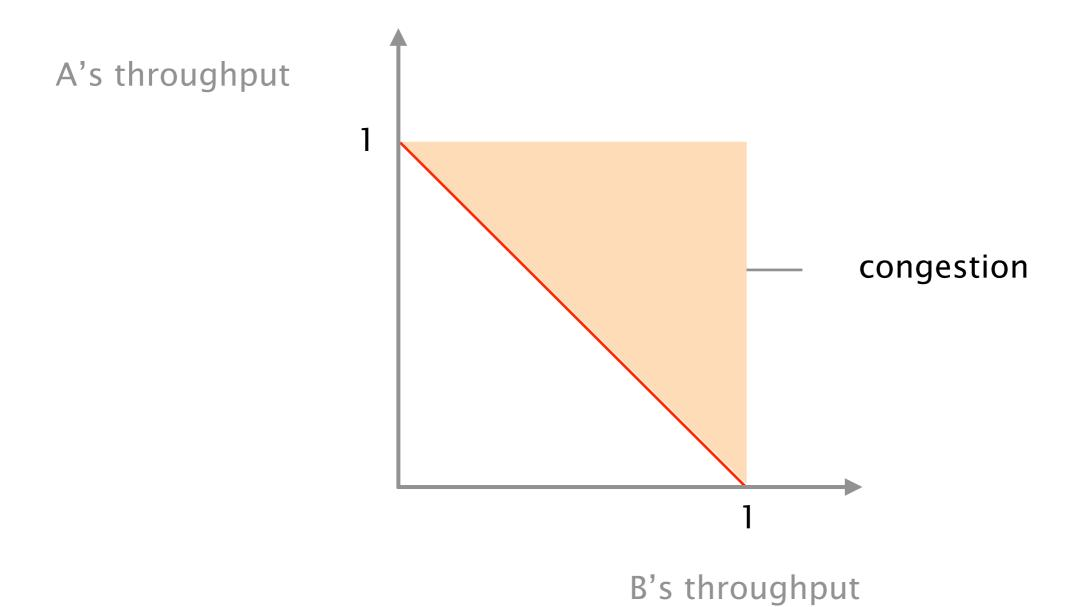
B's throughput

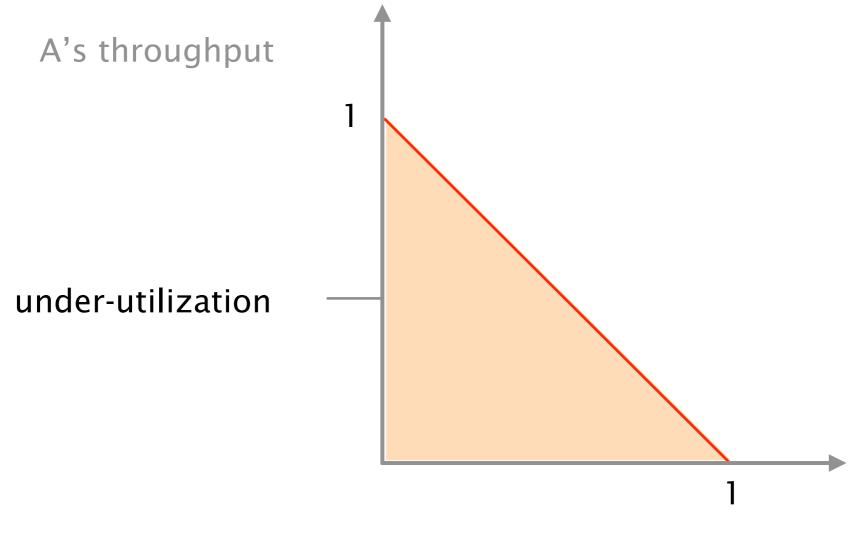
The system is efficient if the capacity is fully used, defining an efficiency line where a + b = 1



The goal of congestion control is to bring the system as close as possible to this line, and stay there

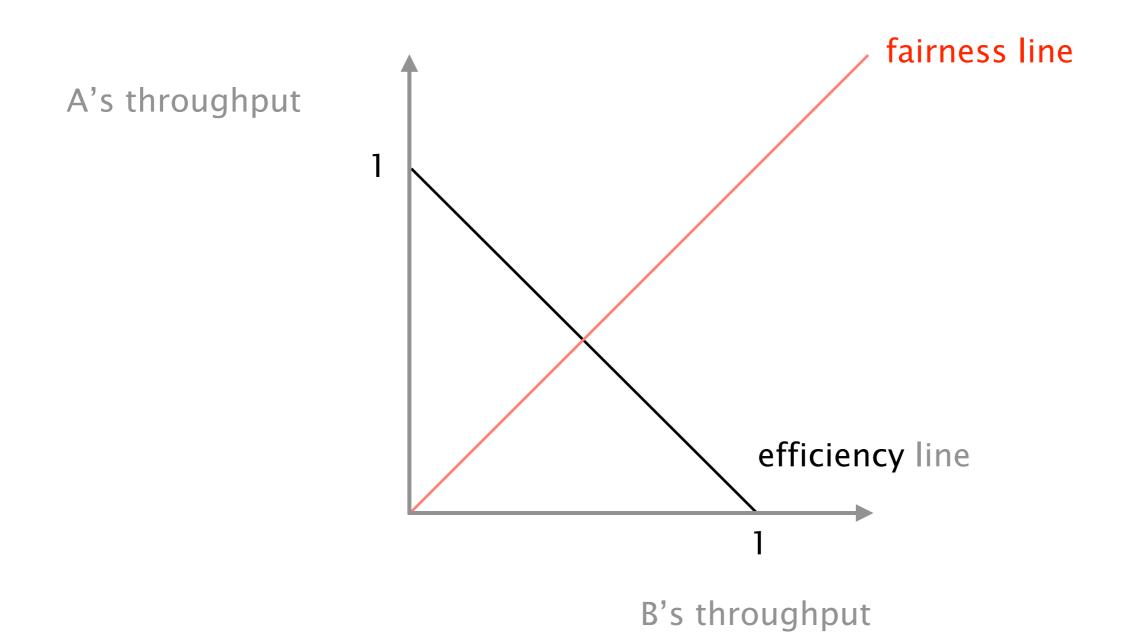


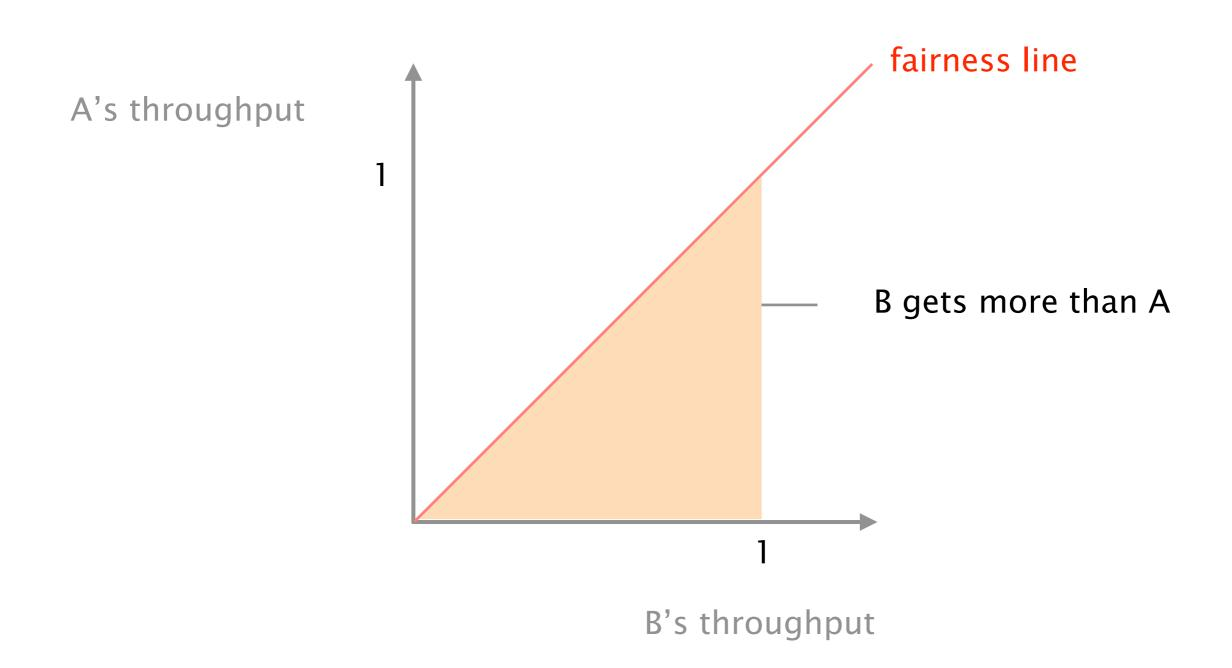


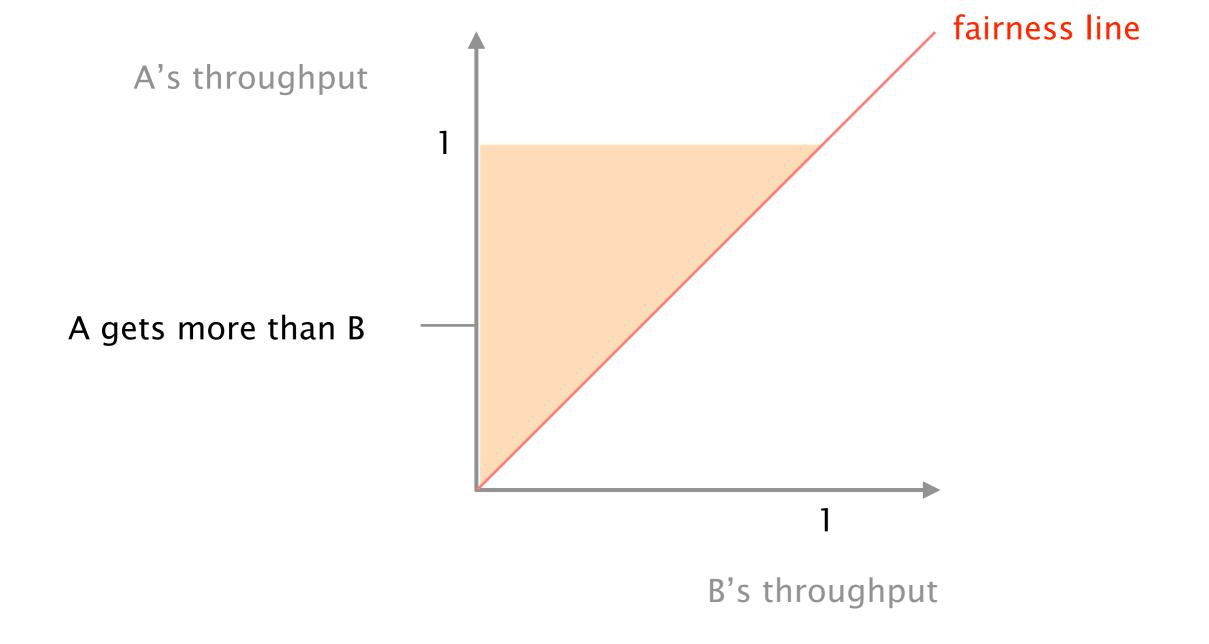


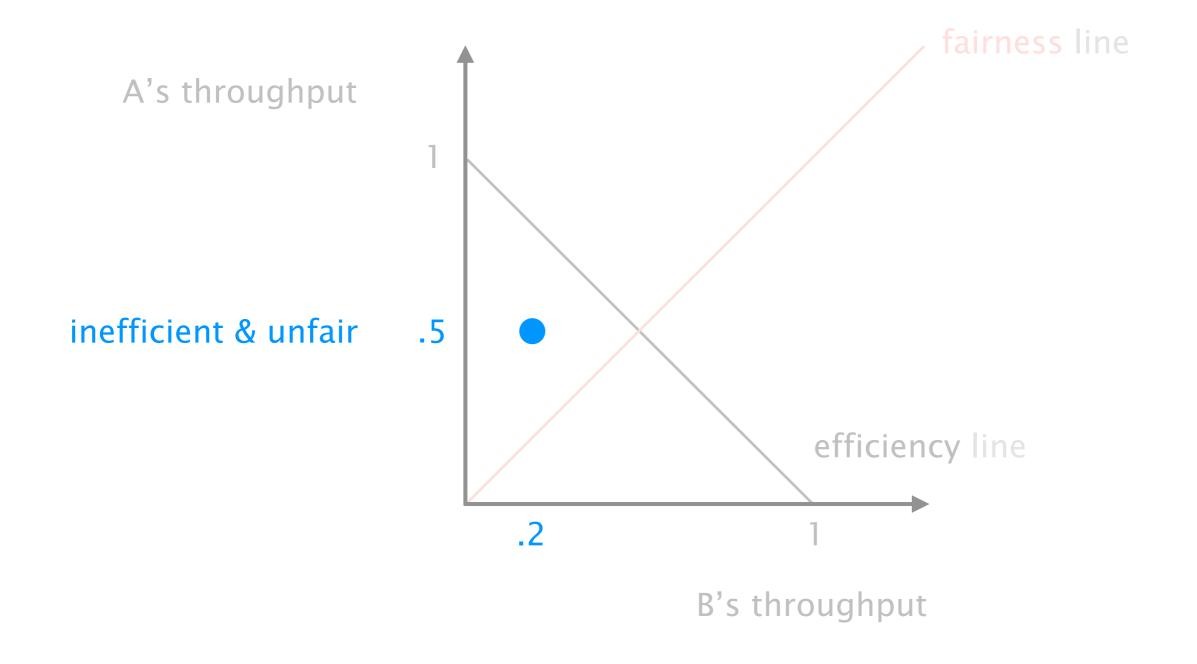
B's throughput

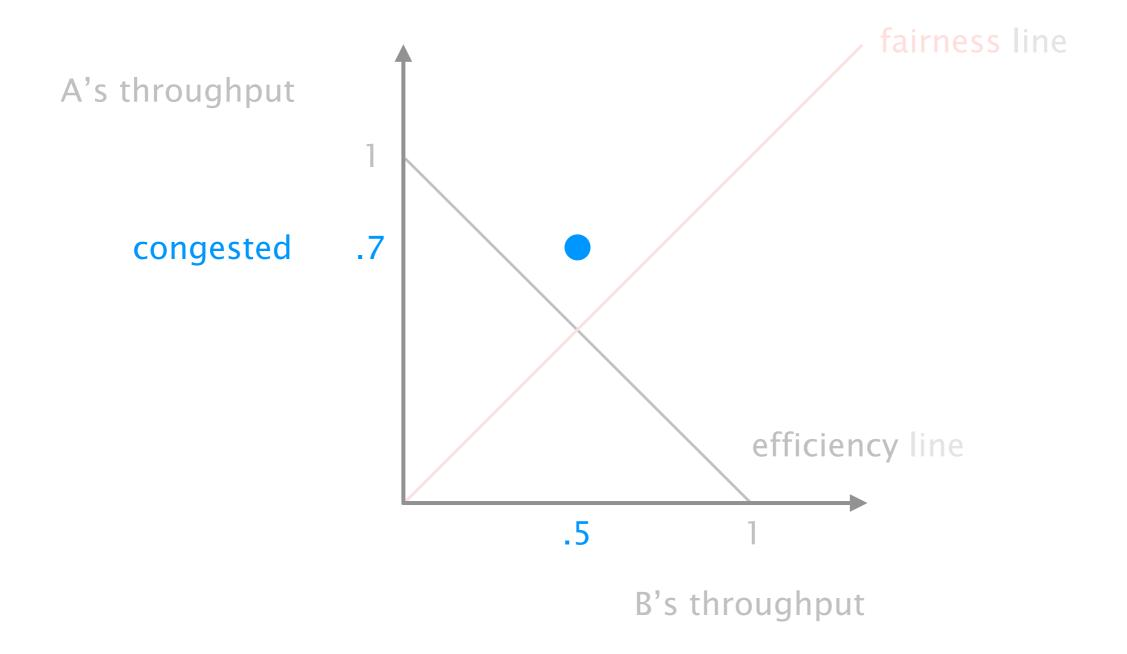
The system is fair whenever A and B have equal throughput, defining a fairness line where a = b

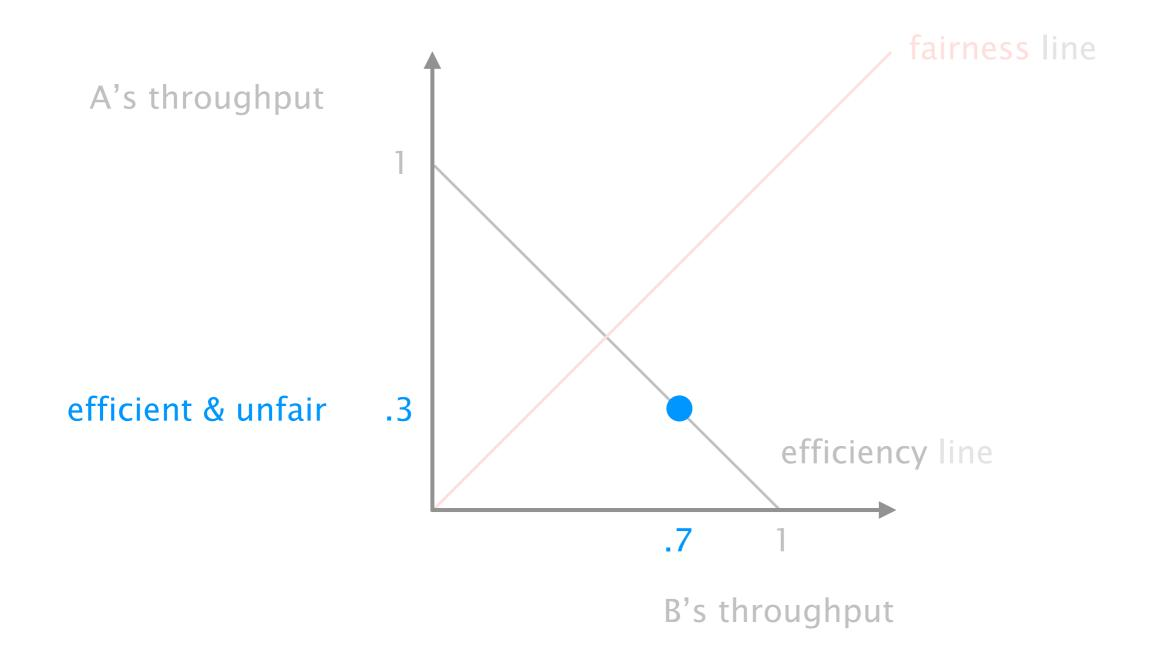


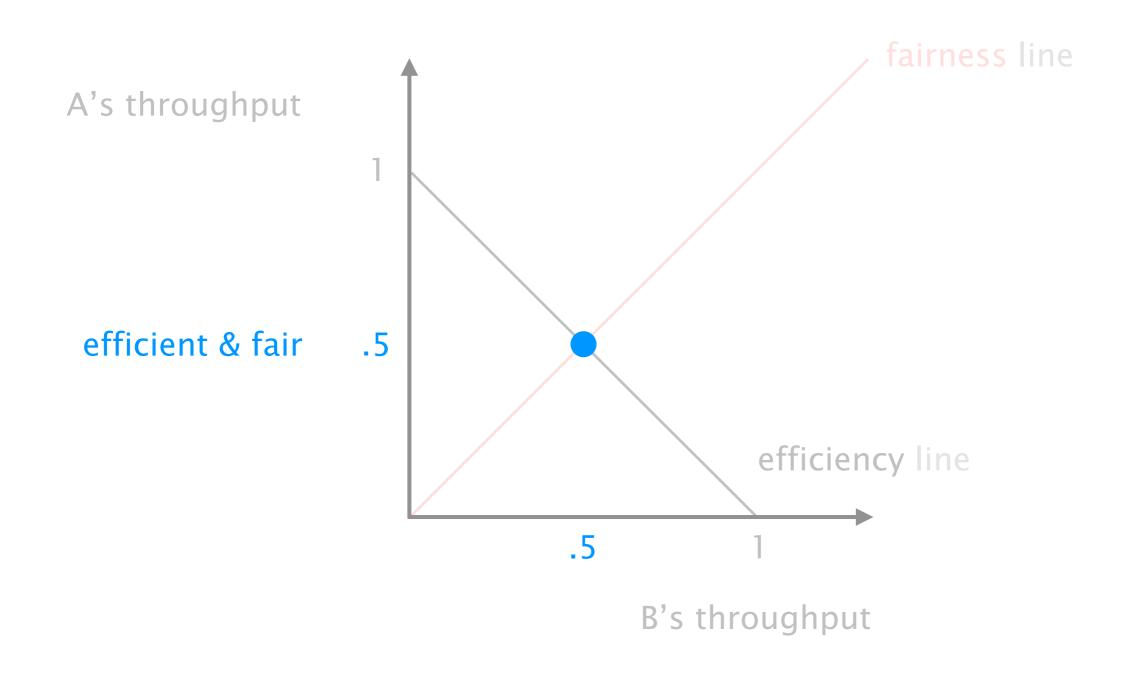












increase

behavior

decrease

behavior

AIAD gentle

AIMD gentle

MIAD aggressive

MIMD aggressive

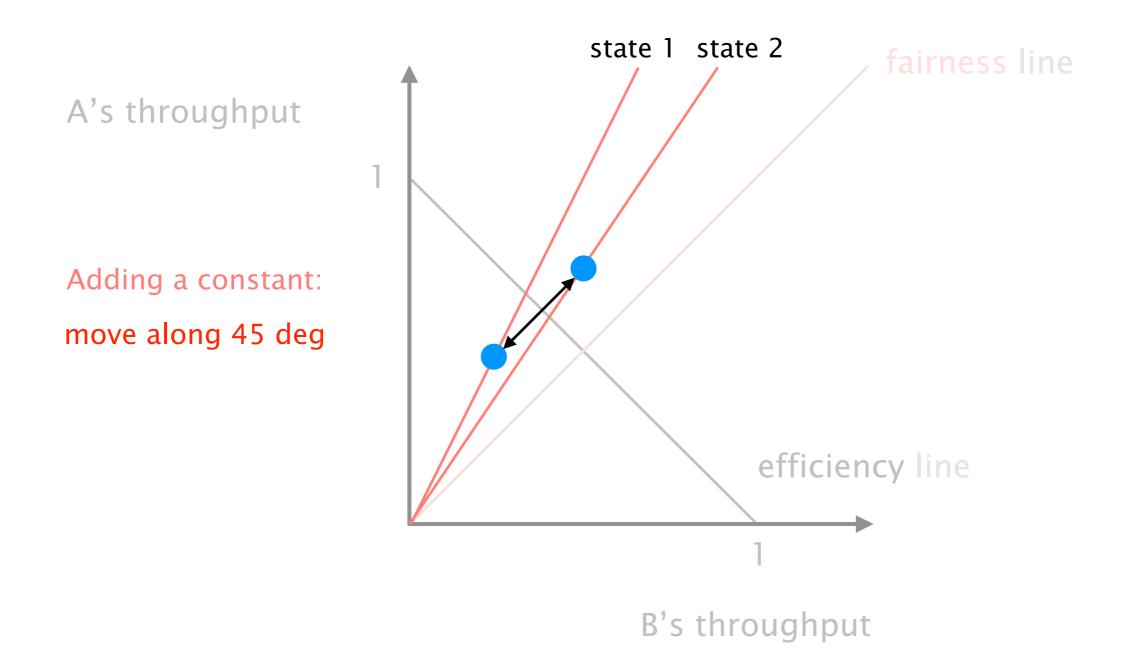
gentle

aggressive

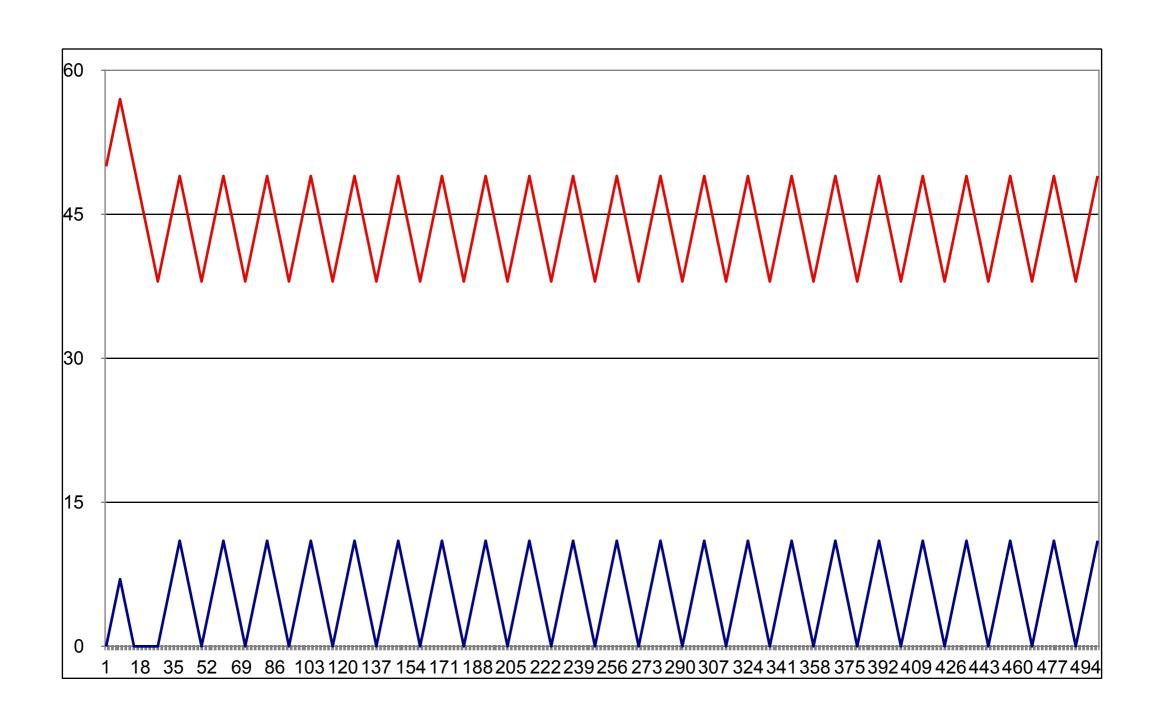
gentle

aggressive

AIAD does not converge to fairness, nor efficiency: the system fluctuates between two fairness states



AIAD does not converge to fairness, nor efficiency: the system fluctuates between two fairness states



increase

behavior

decrease

behavior

gentle

AIAD gentle

gentle

aggressive

MIAD

AIMD

aggressive

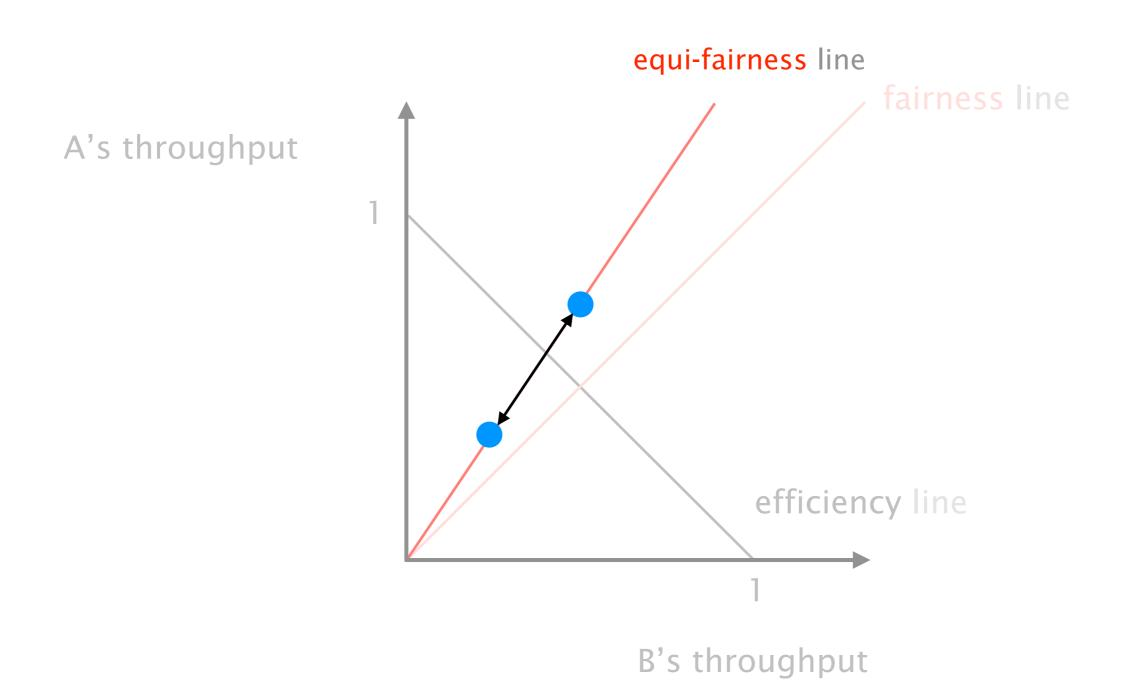
gentle

MIMD

aggressive

aggressive

MIMD does not converge to fairness, nor efficiency: the system fluctuates along a equi-fairness line



increase

behavior

decrease

behavior

gentle

AIAD gentle

gentle

aggressive

MIAD

AIMD

aggressive

gentle

MIMD

aggressive

aggressive

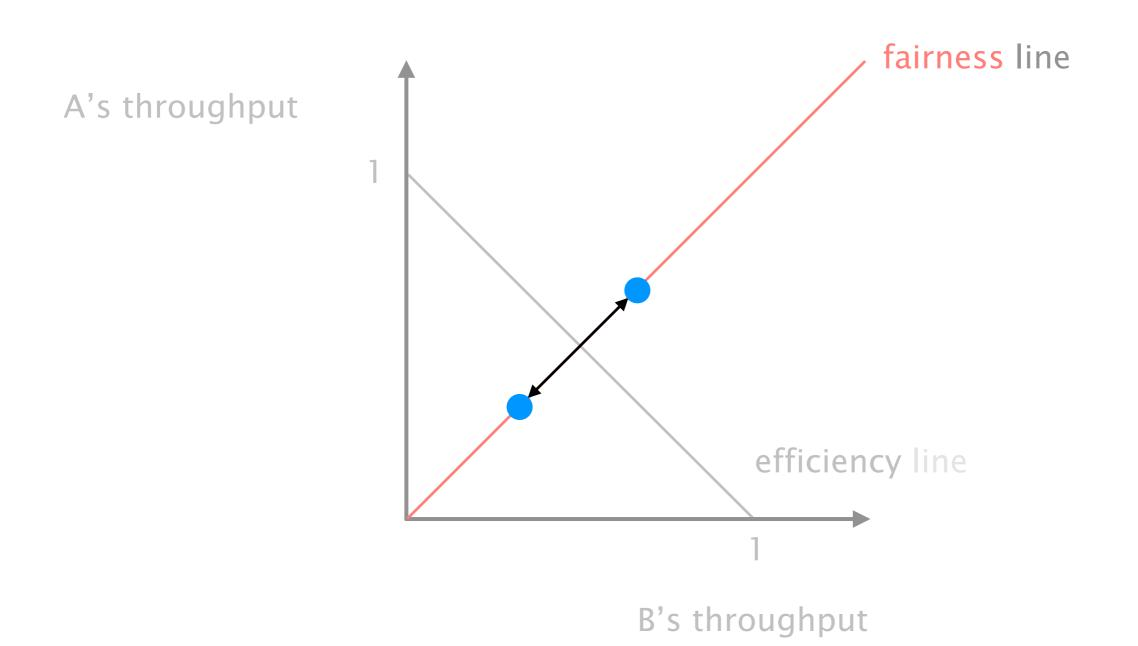
MIAD converges to a totally unfair allocation, favoring the flow with a greater rate at the beginning

A's throughput

efficiency line

B's throughput

If flows start along the fairness line, MIAD fluctuates along it, yet deviating from it at the slightest change



increase

behavior

decrease

behavior

AIAD gentle

gentle

AIMD gentle

aggressive

MIAD

aggressive

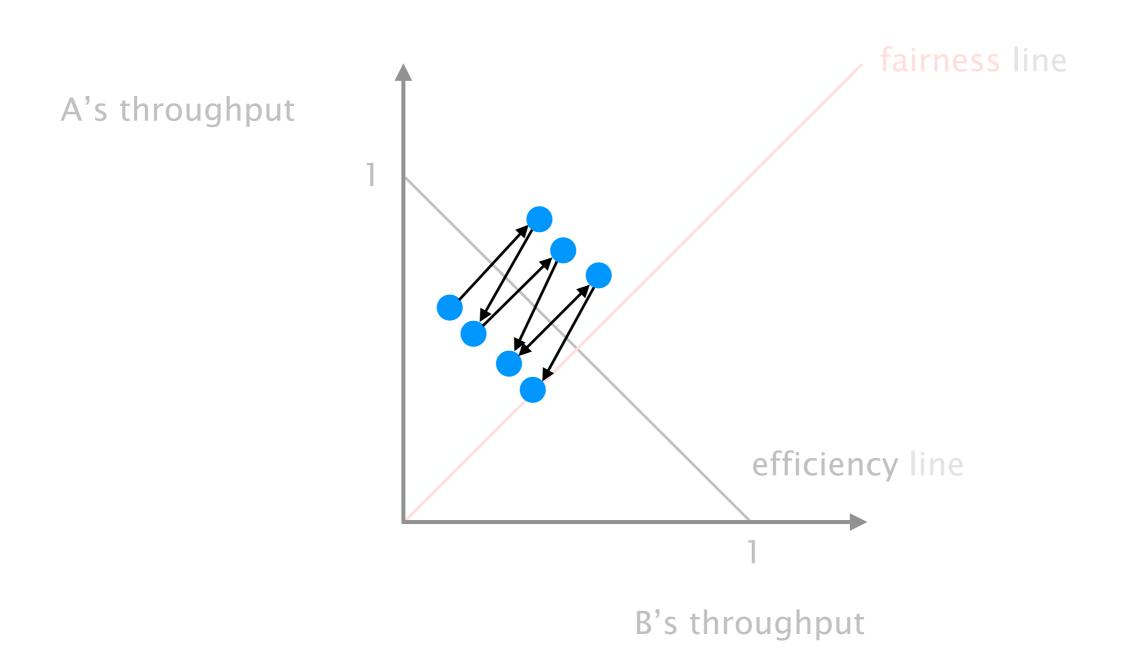
gentle

MIMD

aggressive

aggressive

AIMD converge to fairness and efficiency, it then fluctuates around the optimum (in a stable way)



AIMD converge to fairness and efficiency, it then fluctuates around the optimum (in a stable way)

Intuition

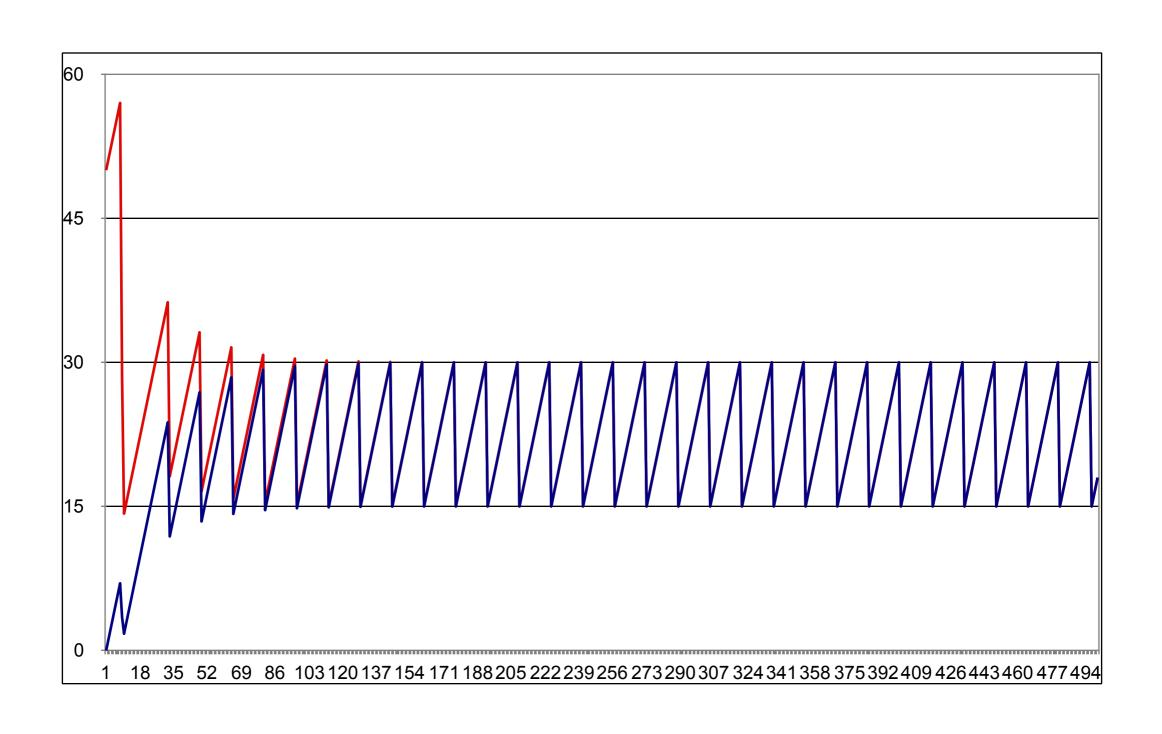
During increase,

both flows gain bandwidth at the same rate

During decrease,

the faster flow releases more

AIMD converge to fairness and efficiency, it then fluctuates around the optimum (in a stable way)



In practice, TCP implements AIMD

increase

behavior

decrease

behavior

AIAD gentle

AIMD

MIAD

gentle

aggressive

MIMD aggressive

gentle

aggressive

gentle

aggressive

In practice, TCP implements AIMD

Implementation

After each ACK,

Increment cwnd by 1/cwnd

linear increase of max. 1 per RTT

Question

When does a sender leave slow-start and start AIMD?

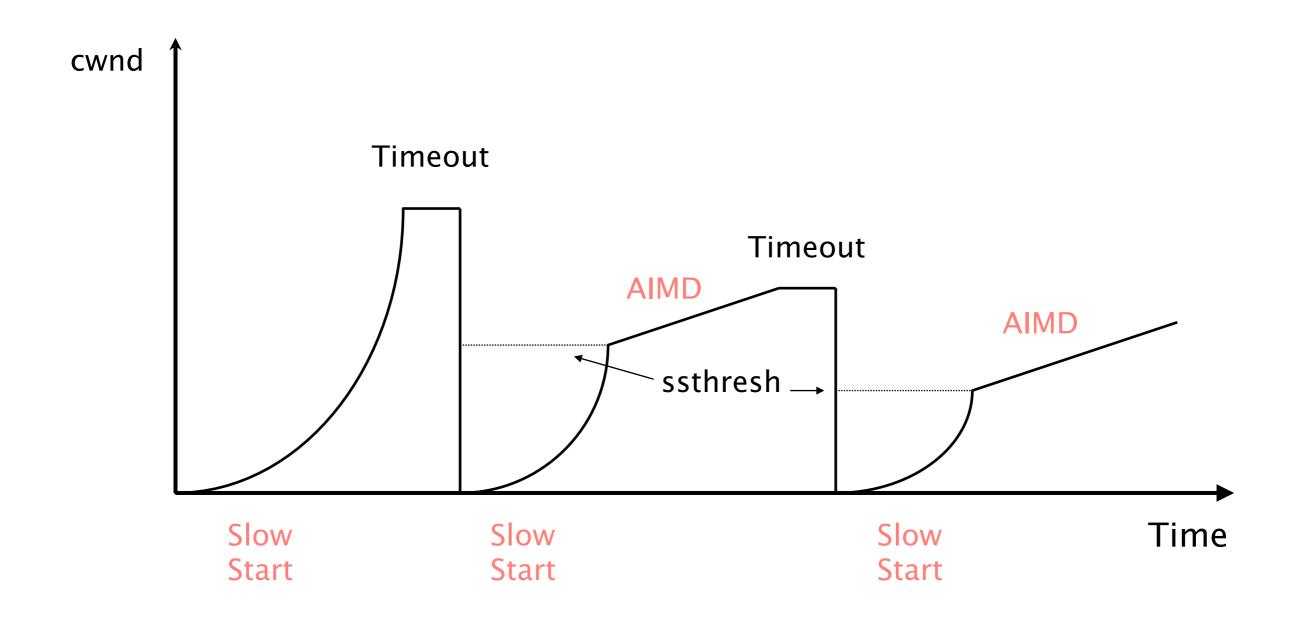
Introduce a slow start treshold, adapt it in function of congestion:

on timeout, sstresh = CNWD/2

TCP congestion control in less than 10 lines of code

```
Initially:
   cwnd = 1
   ssthresh = infinite
New ACK received:
   if (cwnd < ssthresh):</pre>
      /* Slow Start*/
       cwnd = cwnd + 1
   else:
      /* Congestion Avoidance */
       cwnd = cwnd + 1/cwnd
Timeout:
  /* Multiplicative decrease */
   ssthresh = cwnd/2
   cwnd = 1
```

The congestion window of a TCP session typically undergoes multiple cycles of slow-start/AIMD



Going back all the way back to 0 upon timeout completely destroys throughput

solution

Avoid timeout expiration...

which are usually >500ms

Detecting losses can be done using ACKs or timeouts, the two signal differ in their degree of severity

duplicated ACKs

mild congestion signal

packets are still making it

timeout

severe congestion signal

multiple consequent losses

TCP automatically resends a segment after receiving 3 duplicates ACKs for it

this is known as a "fast retransmit"

After a fast retransmit, TCP switches back to AIMD, without going all way the back to 0

this is known as "fast recovery"

TCP congestion control (almost complete)

```
Initially:
  cwnd = 1
   ssthresh = infinite
New ACK received:
   if (cwnd < ssthresh):</pre>
      /* Slow Start*/
      cwnd = cwnd + 1
  else:
      /* Congestion Avoidance */
      cwnd = cwnd + 1/cwnd
   dup_ack = 0
Timeout:
  /* Multiplicative decrease */
   ssthresh = cwnd/2
   cwnd = 1
```

Duplicate ACKs received:

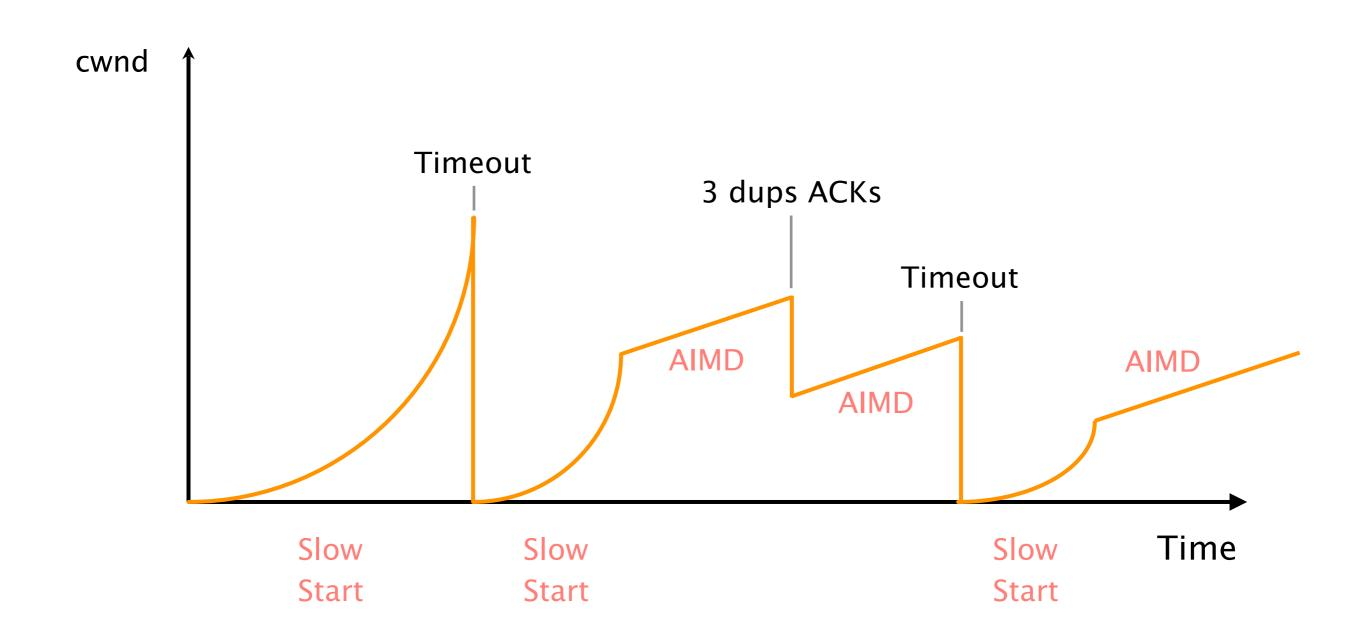
```
dup_ack ++;
if (dup_ack >= 3):
    /* Fast Recovery */
    ssthresh = cwnd/2
    cwnd = ssthresh
```

```
Initially:
   cwnd = 1
   ssthresh = infinite
New ACK received:
   if (cwnd < ssthresh):</pre>
      /* Slow Start*/
       cwnd = cwnd + 1
   else:
      /* Congestion Avoidance */
       cwnd = cwnd + 1/cwnd
   dup_ack = 0
Timeout:
  /* Multiplicative decrease */
   ssthresh = cwnd/2
   cwnd = 1
```

Duplicate ACKs received:

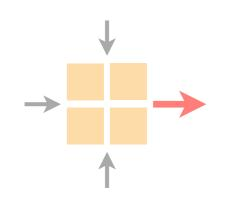
```
dup_ack ++;
if (dup_ack >= 3):
    /* Fast Recovery */
    ssthresh = cwnd/2
    cwnd = ssthresh
```

Congestion control makes TCP throughput look like a "sawtooth"



Communication Networks

Spring 2018





Laurent Vanbever

nsg.ee.ethz.ch

ETH Zürich (D-ITET)

April 30 2018